MATCH 5 LIGHT SUSPENSION

D101471-

base number Finish Options

1. To build a product code in our configurator select the specify button on the base model # product page

2. To build a manual product code on this datasheet choose from the options listed below in blue font and add the suffix to the base model #

GENERAL

Series: Match
Subseries: Match 5 Light
Brand: Quasar
Division: Design
Mounting Type: Suspension
Mounting Location: Ceiling
Subcategory: Pendant
PHYSICAL
Shape: Rectangle
Length (mm): 1200
Length (in): 47 ¼
Width (mm): 80
Width (in): 3 ¹ / ₈
Height (mm): 63
Height (in): $2\frac{1}{2}$
Max. Overall Height (mm): 2063
Max. Overall Height (in): 81 $\frac{1}{4}$
Light Distribution: Downlight
Weight (kg): 4
Weight (lbs): 8.82
Diffuser: Acrylic – See Finish Options
Fixture Finish: RED / ORG / YEL / GRN / LBL / TRA
Fixture Material: Aluminum
Cable Details: 2000mm Cable

ELECTRICAL

Lamp Type: LED
Input Wattage (W): 20
Total Output Wattage (W): 15.5
Dimming: Phase Dimming (120Vac Only)
Driver Included: Yes
Driver Location: Integrated
Driver Type: Constant Current - Universal
Driver Class: Class 2
Input Voltage (V): 120 - 277
Constant Current (MA): 350
Upon Request: (Not included - see components) Integral: Phase dimming @120Vac only

LED

Number of LEDs: 5	
Color Temperature (°K): 2700	
Max. Delivered Lumen (lm): 1375	
CRI: >90 CRI	
Lamp Life (hrs): 50000	

OPTICAL

RATINGS AND CERTIFICATIONS

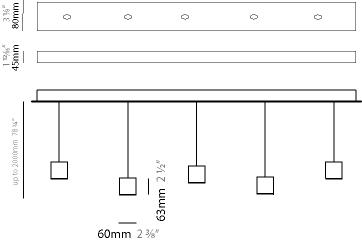
Certified By: Certified for North American Standards
IP rating: IP20

PROJECT TYPE SPECIFIER QUANTITY

DATE



1200mm 47 4/16"



C

Zaneen Group Inc. © 2024, T 1800-388-3382, F 416-247-9319, www.zaneen.com

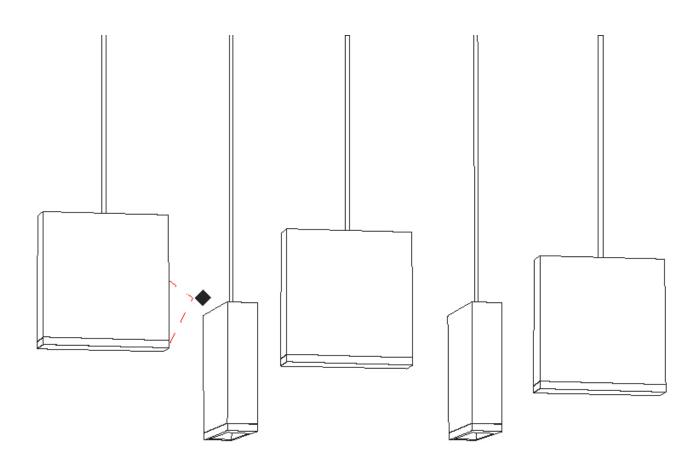
Available for International specifications by adding 'INT' at the end of the existing Model #. For assistance on 'custom' specifications, contact zteam@zaneen.com.

In a constant effort to supply the best product, we reserve the right to change specifications or materials without notice. The most recent specification sheets are found at zaneen.com

MATCH 5 LIGHT SUSPENSION

D101471-

DATE			
QUANTITY			
SPECIFIER			
TYPE			
PROJECT			



Available for International specifications by adding 'INT' at the end of the existing Model #. For assistance on 'custom' specifications, contact zteam@zaneen.com. In a constant effort to supply the best product, we reserve the right to change specifications or materials without notice. The most recent specification sheets are found at zaneen.com

ZANEEN_®

MATCH 6 LIGHT SUSPENSION

D101472-

Finish Options base number

1. To build a product code in our configurator select the specify button on the base model # product page

2. To build a manual product code on this datasheet choose from the options listed below in blue font and add the suffix to the base model #

GENERAL

Series: Match
Subseries: Match 6 Light
Brand: Quasar
Division: Design
Mounting Type: Suspension
Mounting Location: Ceiling
Subcategory: Pendant
PHYSICAL
Shape: Rectangle
Length (mm): 1200
Length (in): 47 ¹ / ₄
Width (mm): 80
Width (in): $3\frac{1}{8}$
Height (mm): 63
Height (in): $2\frac{1}{2}$
Max. Overall Height (mm): 2063
Max. Overall Height (in): 81 $\frac{1}{4}$
Light Distribution: Downlight
Weight (kg): 4
Weight (lbs): 8.82
Diffuser: Acrylic – See Finish Options
Fixture Finish: RED / ORG / YEL / GRN / LBL / TRA
Fixture Material: Aluminum
Cable Details: 2000mm Cable
ELECTRICAL

Lamp Type: LED

Input Wattage (W): 24 Total Output Wattage (W): 18.6 Dimming: Phase Dimming (120Vac Only) Driver Included: Yes Driver Location: Integrated Driver Type: Constant Current - Universal Driver Class: Class 2 Input Voltage (V): 120 - 277 Constant Current (MA): 350 Upon Request: (Not included - see components) Integral: Phase dimming @120Vac only	Lamp Type: LED
Dimming: Phase Dimming (120Vac Only) Driver Included: Yes Driver Location: Integrated Driver Type: Constant Current - Universal Driver Class: Class 2 Input Voltage (V): 120 - 277 Constant Current (MA): 350 Upon Request: (Not included - see components) Integral: Phase	Input Wattage (W): 24
Driver Included: Yes Driver Location: Integrated Driver Type: Constant Current - Universal Driver Class: Class 2 Input Voltage (V): 120 - 277 Constant Current (MA): 350 Upon Request: (Not included - see components) Integral: Phase	Total Output Wattage (W): 18.6
Driver Location: Integrated Driver Type: Constant Current - Universal Driver Class: Class 2 Input Voltage (V): 120 - 277 Constant Current (MA): 350 Upon Request: (Not included - see components) Integral: Phase	Dimming: Phase Dimming (120Vac Only)
Driver Type: Constant Current - Universal Driver Class: Class 2 Input Voltage (V): 120 - 277 Constant Current (MA): 350 Upon Request: (Not included - see components) Integral: Phase	Driver Included: Yes
Driver Class: Class 2 Input Voltage (V): 120 - 277 Constant Current (MA): 350 Upon Request: (Not included - see components) Integral: Phase	Driver Location: Integrated
Input Voltage (V): 120 - 277 Constant Current (MA): 350 Upon Request: (Not included - see components) Integral: Phase	Driver Type: Constant Current - Universal
Constant Current (MA): 350 Upon Request: (Not included - see components) Integral: Phase	Driver Class: Class 2
Upon Request: (Not included - see components) Integral: Phase	Input Voltage (V): 120 - 277
	Constant Current (MA): 350

LED

Number of LEDs: 6	
Color Temperature (°K): 2700	
Max. Delivered Lumen (lm): 1650	
CRI: >90 CRI	
Lamp Life (hrs): 50000	

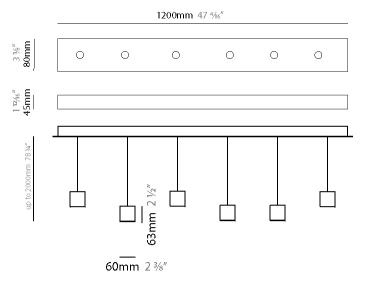
OPTICAL

RATINGS AND CERTIFICATIONS

Certified By: Certified for North American Standards	
IP rating: IP20	

PROJECT	
ТҮРЕ	
SPECIFIER	
QUANTITY	
DATE	





Zaneen Group Inc. © 2024, T 1800-388-3382, F 416-247-9319, www.zaneen.com

Available for International specifications by adding 'INT' at the end of the existing Model #. For assistance on 'custom' specifications, contact zteam@zaneen.com.

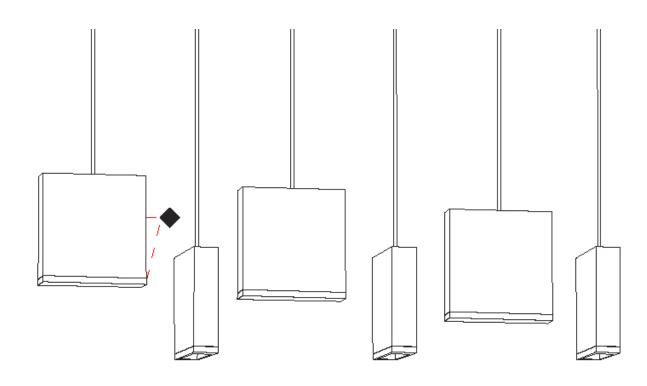
In a constant effort to supply the best product, we reserve the right to change specifications or materials without notice. The most recent specification sheets are found at zaneen.com

MATCH 6 LIGHT SUSPENSION

D101472-

PROJECT

PROJECT			
ТҮРЕ			
SPECIFIER			
QUANTITY			
DATE			



D

Available for International specifications by adding 'INT' at the end of the existing Model #. For assistance on 'custom' specifications, contact zteam@zaneen.com. In a constant effort to supply the best product, we reserve the right to change specifications or materials without notice. The most recent specification sheets are found at zaneen.com Page 4/8

MATCH 7 LIGHT SUSPENSION

D101473-

base number Finish Options

1. To build a product code in our configurator select the specify button on the base model # product page

2. To build a manual product code on this datasheet choose from the options listed below in blue font and add the suffix to the base model #

GENERAL

Series: Match
Subseries: Match 7 Light
Brand: Quasar
Division: Design
Mounting Type: Suspension
Mounting Location: Ceiling
Subcategory: Pendant
PHYSICAL
Shape: Rectangle
Length (mm): 1400
Length (in): 55 $\frac{1}{8}$
Width (mm): 80
Width (in): $3\frac{1}{8}$
Height (mm): 63
Height (in): $2\frac{1}{2}$
Max. Overall Height (mm): 2063
Max. Overall Height (in): 81 $\frac{1}{4}$
Light Distribution: Downlight
Weight (kg): 5
Weight (lbs): 11.02
Diffuser: Acrylic – See Finish Options
Fixture Finish: RED / ORG / YEL / GRN / LBL / TRA
Fixture Material: Aluminum
Cable Details: 2000mm Cable

ELECTRICAL

Lamp Type: LED
Input Wattage (W): 28
Total Output Wattage (W): 21.7
Dimming: Phase Dimming (120Vac Only)
Driver Included: Yes
Driver Location: Integrated
Driver Type: Constant Current - Universal
Driver Class: Class 2
Input Voltage (V): 120 - 277
Constant Current (MA): 350
Upon Request: (Not included - see components) Integral: Phase dimming @120Vac only [Class 1]

LED

Number of LEDs: 7	
Color Temperature (°K): 2700	
Max. Delivered Lumen (lm): 1925	
CRI: >90 CRI	
Lamp Life (hrs): 50000	

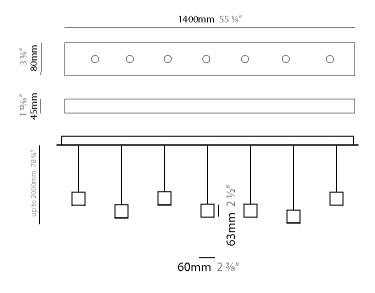
OPTICAL

RATINGS AND CERTIFICATIONS

Certified By: Certified for North American Standards	
IP rating: IP20	

PROJECT
ТҮРЕ
SPECIFIER
QUANTITY
DATE





Zaneen Group Inc. © 2024, T 1800-388-3382, F 416-247-9319, www.zaneen.com

Available for International specifications by adding 'INT' at the end of the existing Model #. For assistance on 'custom' specifications, contact zteam@zaneen.com.

In a constant effort to supply the best product, we reserve the right to change specifications or materials without notice. The most recent specification sheets are found at zaneen.com

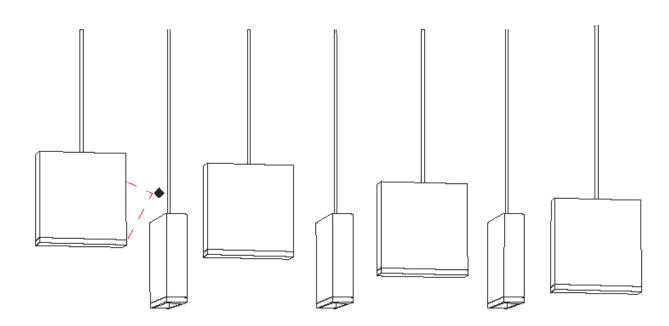
June 21, 2024, 11:38 am

Page 5/8

MATCH 7 LIGHT SUSPENSION

D101473-

PROJECT		
TYPE		
SPECIFIER		
QUANTITY		
DATE		



Zaneen Group Inc. © 2024, T 1800-388-3382, F 416-247-9319, www.zaneen.com

Available for International specifications by adding 'INT' at the end of the existing Model #. For assistance on 'custom' specifications, contact zteam@zaneen.com. In a constant effort to supply the best product, we reserve the right to change specifications or materials without notice. The most recent specification sheets are found at zaneen.com

 \square

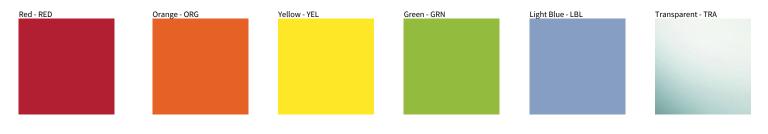


MATCH COLOR FINISH CHART

PROJECT

TYPE SPECIFIER QUANTITY DATE	PROJECT		
QUANTITY	ТҮРЕ		
	SPECIFIER		
DATE	QUANTITY		
	DATE		

Fixture Finish



Digital: Not all screens are calibrated the same, and therefore, colors will appear differently between screens. Physical: When texture is involved, there will be variations in color, character and tone within a product series and between product families.

матсн

LEGEND

PROJECT

TYPE

SPECIFIER QUANTITY

DATE

Г

floor-mounted	¥	pivotable	\circledast	special LED (upon request) RGB, RGBW, tunable, gold+, meat+, art+, fashion+
wall and ceiling: recessed and surface mounted	C	rotating	0	warm dim / natural dimming LED
ceiling-mounted and wall-mounted	K	illuminate tilted	0	rechargeable battery powered
wall-mounted	T	color of suspension cable	1000 H	fixture with natural vivid LED (upon request)
omni-directional light distribution	→	length of suspension cable		color rendering index
direct light distribution	Δ	reflector degree selection	°К)	color temperature
direct/indirect light distribution	s s	super spot	LM	lumen (luminous flux)
indirect light distribution	*	lens	₩.	efficacy (lumens per watt)
asymmetric light distribution	Ð	lens pack	UGR	Unified Glare Rating (UGR) range from 5-40
aura light distribution	0	shine ring	39	marine grade (AISI 316 stainless steel)
round wall or ceiling cut-out	\odot	integrated shine ring with diffuser	۲	walk on
square wall or ceiling cut-out	Ó	free individual colors 01-29	۲	drive on
the supplied jig specifies the cutout dimensions	Ĩ	individual colors: 00 (free of charge), 01-25 (extra charge)	DSC	Dark Sky Compliance
minimum distance (meters) lamp - object	۲	luminaire part to be colored (F1)	Ġ	Americans with Disabilities Act (less than 4" off the wall located between 27"-84" from floor)
recessed depth		luminaire part to be colored (F2)	3	lamp protected against explosion
ceiling thickness in mm	lacksquare	luminaire part to be colored (F3)		blown glass using traditional methods by master glass blower
ceiling thickness selection		luminaire part to be colored (F4)	(ه)	acoustic material
dimmable DP (phase), DV (0-10V), DD (dali), DS (step-dim)		luminaire part to be colored (F5)		protection class I, protection insulation
included or excluded LED driver/transformer/ control gear	•	color of 3-circuit adaptor		protection class II, protection insulation
separately switchable	\odot	indirect diffuser		ETL Certified to UL and CSA Standards
sensor	D	direct diffuser	c (U) us	UL Certified to UL and CSA Standards
remote control	$\boldsymbol{\Theta}$	ball-proof (upon request)	(CSA Certified to UL and CSA Standards
available upon request	0	accessory	(\mathbb{Z})	Certified for North American Standards
	wall and ceiling: recessed and surface mounted ceiling-mounted and wall-mounted wall-mounted omni-directional light distribution direct light distribution direct/indirect light distribution indirect light distribution asymmetric light distribution aura light distribution round wall or ceiling cut-out square wall or ceiling cut-out the supplied jig specifies the cutout dimensions minimum distance (meters) lamp - object recessed depth ceiling thickness in mm ceiling thickness selection dimmable DP (phase), DV (0-10V), DD (dali), DS step-dim) included or excluded LED driver/transformer/ control gear separately switchable sensor	wall and ceiling: recessed and surface mounted Image: ceiling-mounted and wall-mounted wall-mounted Image: ceiling-mounted and wall-mounted Image: ceiling-mounted and wall-mounted omni-directional light distribution Image: ceiling ceiling distribution Image: ceiling thickness in mm Image: ceiling ceiling ceiling ceiling thickness in mm ceiling thickness in mm Image: ceiling thickness ceiling ceiling ceiling thickness ceiling thickness Image: ceiling ceiling ceiling ceiling ceiling thickness direct light distribution Image: ceiling thickness in mm Image: ceiling thickness ceiling thickness ceiling thickness in mm Image: ceiling ceiling ceiling thickness Image: ceiling thickness separately switchable Image: ceiling ceiling ceiling thickness Image: ceiling thickness ceiling thickness in mm Image: ceiling thickness Image: ceiling thickness ceiling thickness in mm Image: ceiling ceiling ceiling ceiling ceiling thickness Image: ceiling c	wall and ceiling: recessed and surface mountedintercessedceiling-mounted and wall-mountedilluminate tiltedwall-mountedilluminate tiltedomni-directional light distributioniength of suspension cabledirect light distributionimage: reflector degree selectiondirect/indirect light distributionimage: spotindirect light distributionimage: spotindirect light distributionimage: spotasymmetric light distributionimage: spotaura light distributionimage: spotaura light distributionimage: spotsquare wall or ceiling cut-outimage: spotsquare wall or ceiling cut-outimage: spotindirect (phase), bry (o-10V), DD (dali), DSiuminaire part to be colored (F1)recessed depthiuminaire part to be colored (F2)ceiling thickness selectioniuminaire part to be colored (F3)iuminaire part to be colored (F4)iuminaire part to be colored (F3)icluded or excluded LED driver/transformer/iclor of 3-circuit adaptorsensorindirect diffusersensoridlifusersensoridlifusersensoridlifusersensoridlifusersensoridlifusersensoridlifusersensoridlifusersensoridlifusersensoridlifusersensoridlifusersensoridlifusersensoridlifusersensoridlifusersensoridlifusersensoridlifus	wall and ceiling: recessed and surface mounted ✓ rotating ✓ ceiling-mounted and wall-mounted ✓ illuminate tilted ✓ wall-mounted ✓ color of suspension cable ✓ omni-directional light distribution ✓ reflector degree selection ✓ direct light distribution ✓ reflector degree selection ✓ indirect light distribution ✓ reflector degree selection ✓ indirect light distribution ✓ reflector degree selection ✓ asymmetric light distribution ✓ lens pack ✓ aura light distribution ✓ shine ring ✓ ✓ round wall or ceiling cut-out ✓ free individual colors 01-29 ✓ ✓ square wall or ceiling cut-out ✓ free individual colors: 00 (free of charge), 01-25 (extra ✓ ✓ minimum distance (meters) lamp - object ✓ luminaire part to be colored (F1) ✓ ✓ ceiling thickness selection ✓ luminaire part to be colored (F2) ✓ ✓ ceiling thickness selection ✓ luminaire part to be colored (F3) ✓

IP RATING

IP20	protected against ingress of solid bodies greater than 12.5mm (finger)
IP33	protected against ingress of solid bodies greater than 2.5mm protected against sprays of water up to 60 degrees from the vertical (rain)
IP40	protected against ingress of solid bodies greater than 1mm (wire) no protection against the ingress of moisture
IP43	protected against ingress of solid bodies greater than 1mm (wire) protected against sprays of water up to 60 degrees from the vertical (rain)
IP44	protected against ingress of solid bodies greater than 1mm (wire) protected against water splashed from all directions
IP54	protected against limited ingress of dust (wet rooms/covered outdoor areas) protected against water splashed from all directions
IP65	protected against ingress of dust protected against jets of water
IP66	protected against ingress of dust protected against powerful jets of water or heavy seas
IP67	protected against ingress of dust protected against immersion of water between 15cm - 1m for 30 minutes
IP68	protected against ingress of dust protected against immersion of water under pressure for long periods

IK RATING

КО1	protected against 0.14 joules impact (equivalent to 0.25kg mass dropped from 56mm above the surface)
IK02	protected against 0.2 joules impact (equivalent to 0.25kg mass dropped from 80mm above the surface)
КОЗ	protected against 0.35 joules impact (equivalent to 0.25kg mass dropped from 140mm above the surface)
IK04	protected against 0.5 joules impact (equivalent to 0.25kg mass dropped from 200mm above the surface)
КО5	protected against 0.7 joules impact (equivalent to 0.25kg mass dropped from 280mm above the surface)
КОб	protected against 1 joules impact (equivalent to 0.25kg mass dropped from 400mm above the surface)
IK07	protected against 2 joules impact (equivalent to 0.5kg mass dropped from 400mm above the surface)
КОВ	protected against 5 joules impact (equivalent to 1.7kg mass dropped from 300mm above the surface)
1609	protected against 10 joules impact (equivalent to 5.0kg mass dropped from 200mm above the surface)
IK10	protected against 20 joules impact (equivalent to 5.0kg mass dropped from 400mm above the surface)

Available for International specifications by adding 'INT' at the end of the existing Model #. For assistance on 'custom' specifications, contact zteam@zaneen.com.

In a constant effort to supply the best product, we reserve the right to change specifications or materials without notice. The most recent specification sheets are found at zaneen.com